
CODECARD Mercedes CAN filter connection manual

1. Mercedes ML W164, GL X164, R-class W251 installation instructions

In these models Mercedes use 2 kinds of EZS (also named EIS-electronic ignition switch): in older cars <2007 - with 9S12 processor, in new cars 2007+ - EZS with AMAZONAS processor. Mercedes CAN filter will work with both EZS types. For installation remove EZS from car.


• For first prepare **Mercedes CAN filter** board: remove resistor marked in picture and solder first configuration points. Use fine KYNAR wire for installation.






Remove from EZS board SMD part marked with red "X". With short, good isolated wire connect Mercedes CAN filter to EZS board according picture: 1-1 (C1H), 2-2(C1L), 3-3(C2H), 4-4(C2L), 5-5(GND), and 6-6 (+5V).

Mercedes ML W164, GL X164, R-class W251 Type 1:



Mercedes ML W164, GL X164, R-class W251 Type 2:





After connection insulate Mercedes CAN filter board with heat shrink or insulation tape. Put it carefully to EZS casing.

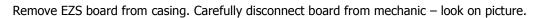
2. Mercedes C-class W204 installation instructions.


In these models Mercedes use new EZS with NEC processor marked IRLAND or HAVANNA (also named EIS-electronic ignition switch). Mercedes CAN filter will work with both EZS types. For installation remove EZS from car.

• For first prepare **Mercedes CAN filter** board: check - resistor 121 must be soldered and solder second configuration points like in pictures.









Remove from EZS board SMD part marked with red "X". With short, good isolated wire connect Mercedes CAN filter to EZS board according picture: 1-1 (C1H), 2-2(C1L), 3-3(C2H), 4-4(C2L), 5-5(GND), and 6-6 (+5V).





After connection insulate Mercedes CAN filter board with heat shrink or insulation tape. Put it carefully to EZS casing.

3. Mercedes E-class W212 installation instructions.


In these models Mercedes use new EZS with NEC processor marked JURA (also named EIS-electronic ignition switch). Mercedes CAN filter will work with both EZS types. For installation remove EZS from car.

• For first prepare **Mercedes CAN filter** board: check - resistor 121 must be soldered and solder second configuration points like in pictures.









Remove from EZS board SMD part marked with red "X". With short, good isolated wire connect Mercedes CAN filter to EZS board according picture: 1-1 (C1H), 2-2(C1L), 3-3(C2H), 4-4(C2L), 5-5(GND), and 6-6 (+5V).





After connection insulate Mercedes CAN filter board with heat shrink or insulation tape. Put it carefully to EZS casing.

4. Mercedes S-class W221 installation instructions

Mercedes W221 use new EZS with NEC processor marked IRLAND or HAVANNA (also named EIS-electronic ignition switch). Mercedes CAN filter will work with both EZS types. For installation remove EZS from car.


• For first prepare **Mercedes CAN filter** board: check - resistor 121 must be soldered and solder second configuration points like in pictures.





Remove from EZS board SMD part marked with red "X". With short, good isolated wire connect Mercedes CAN filter to EZS board according picture: 1-1 (C1H), 2-2(C1L), 3-3(C2H), 4-4(C2L), 5-5(GND), and 6-6 (+5V).

Mercedes S-class W221 Type 1:



Mercedes S-class W221 Type 2:

